



## APARTMENT DRAWINGS

APPLICABLE FOR UNITS 2, 3, 6 & 7

ELECTRICAL LAYOUT ELARA 1 BHK

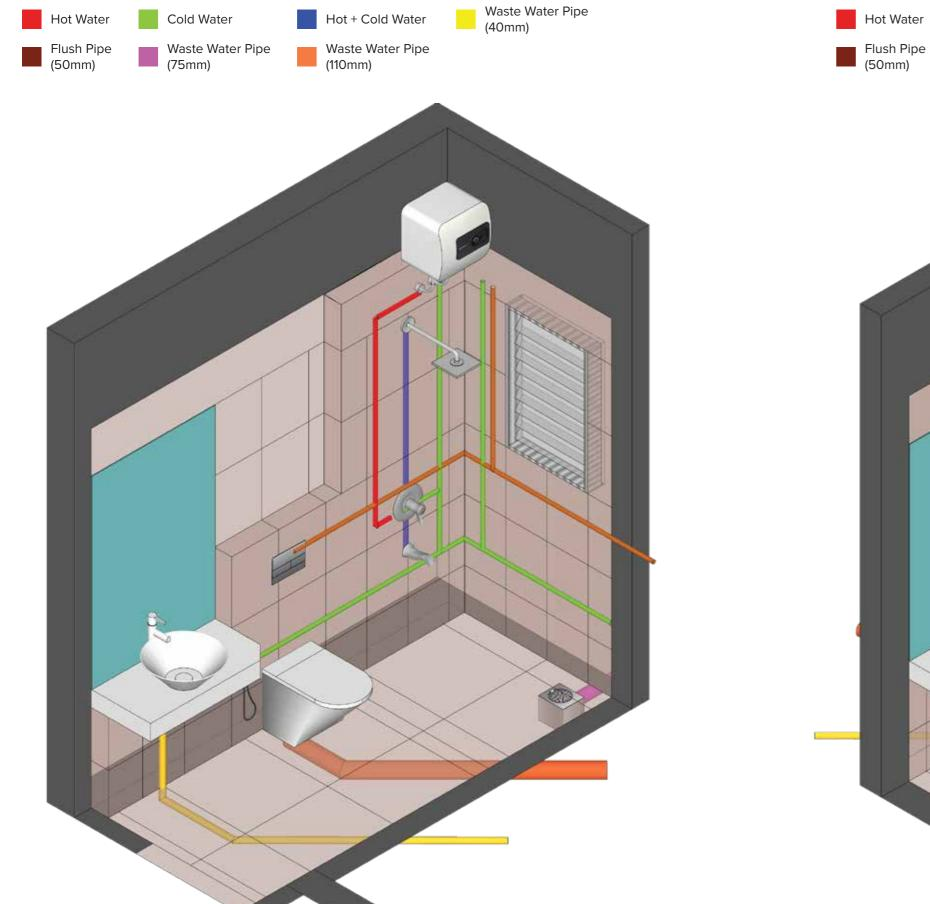
Typical developments have electric layouts with very few points, not keeping in mind the increasing needs of the modern world. What's even worse is that very little thought is put into the location and user-friendliness of the various switches and sockets in a home - leading to problematic situations when you start doing your interiors. At Nexworld, we have gone above and beyond - provisioning for all ₩4 SB24 Provisional kinds of possibilities and carefully detailing out the locations of the various points. Switch, Socket Blank 3x Switch Socket W3 SB26 W3 Provisional AC Socket H M2 🚖 L10 **♣** L11 **X** F03 **L02** L10, L11, F03 Switch, Socket 2x, Blank 
 A
 Switch **Provisional** AC Socket # M2 TV Socket Socket 2x Switch TV Socket Blank **Living Room:** Socket 2x A carefully planned lighting grid means you won't need a false **X** F01 ceiling. We've even provisioned for floor lamps in the corners of Provisional Provisional the living room - something ₩2 SB17 that's missed out even in very high end developments. L12, L13 L06, L07, L08 ₩ M12 SB16 Exhaust Exhaust LO3 Geyser Geyser **L**01 **L**07 **L13** Provisional L01, L02, L03, F01 ₩ M2 SB12 <u></u> **L**06 Switch, Socket, **♣** L12 Blank 2x Switch Socket SB11 ₩ **M12** SB02 LO4, FO2, Exhaust **₩2** SB15 **₩2** SB01 **L**04 Switch, Socket Socket Socket Bell Switch Socket SBOS M2 SB14 Socket ₩2 SB19 Socket Switch 2x **X** F02 Socket ₩2 SB07 Switch Socket Socket Kitchen: **\_** L04 Modern kitchens tend to have a lot **\_\_\_\_\_L08** of different appliances for which Switch there are 4 different socket Provisional Socket positions distributed all over the ₩3 SB06 ₩3 SB04A kitchen, with a lot of blanks in case

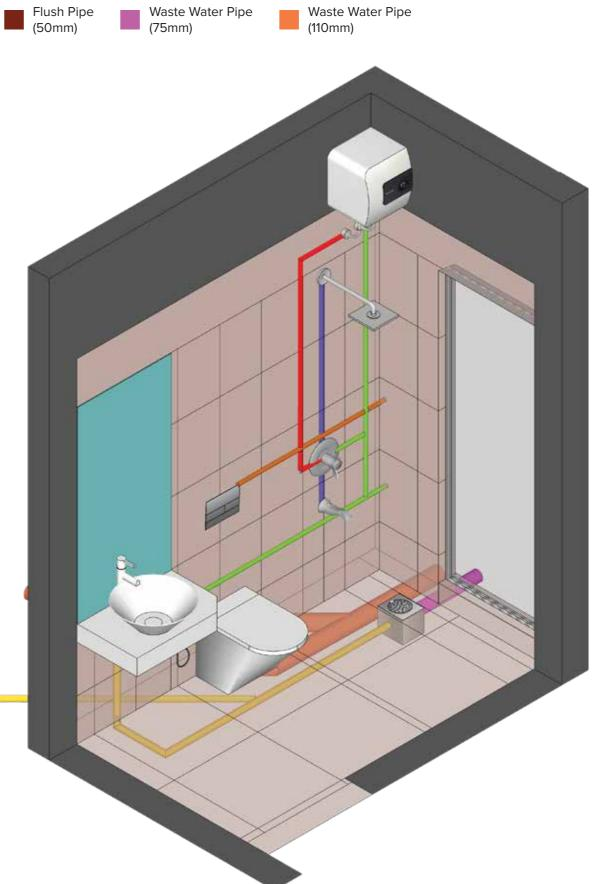
you want even more plug points.



## **Bedrooms:**

We've provisioned for each side of the bed to have at least 2 plug points to take care of the increasing number of personal gadgets. There are provisions for a dedicated light for your desk and cupboard too. PLUMBING LAYOUT ELARA 1 BHK





Hot + Cold Water

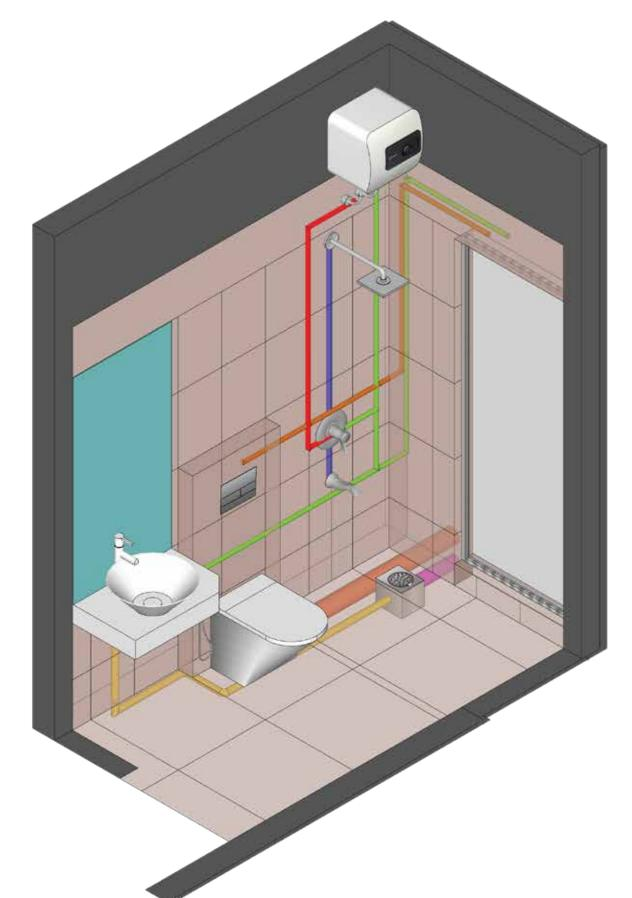
Cold Water

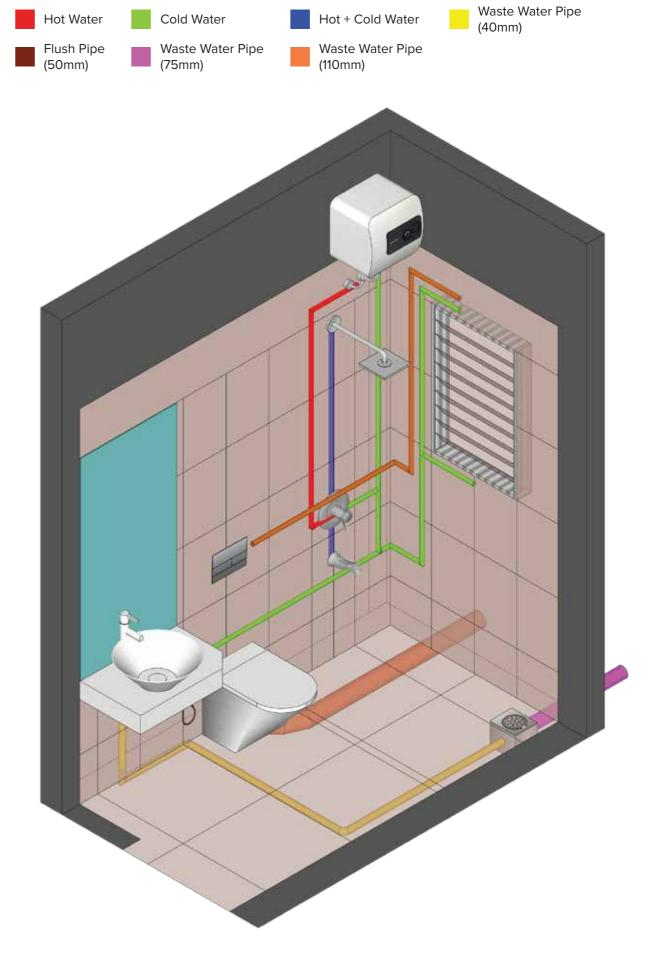
Waste Water Pipe (40mm) PLUMBING LAYOUT ELARA 1 BHK

Hot Water

Cold Water







Hot + Cold Water

